

MAILROOM FURNITURE TAMPER EVIDENT BAGS SECURE STORAGE

SORT UNITS CARTS SECURE MAILBOXES



Mailroom Matters 15



	-	1	1	-
			1	4
	•		-	-
			+	-
	~			
				+
		-		12



Contents

RODUCTION & COLLECTIO

	Page number		Page number
Mailroom	2 - 29	Bags	30 - 39
Collection Boxes	2	Product Information	30
Mailboxes	3	Unique Bag Sealing System	31
Aspect Furniture Line	4 - 9	Mailing Pouches	32
Silverstream Furniture Line	10 - 15	Internal Mail	33
Sattelite Mail Stations	16 - 19	Office Storage & Transport Bags	34
File & Store Mail Stations	20 - 21	Cash / Security Bags	35
Case Work Cabinets	22 - 23	Bank / Processing Bags	36
Large Volume Sorters	24	Cheque Processing	37
Modular Shelving	25	Personal Property Bags	37
Carts	26 - 27	Health Care Bags	38
Bulk Carts	28	Custom Bag Service	39
Mailroom Accessories	29		

Collection Boxes

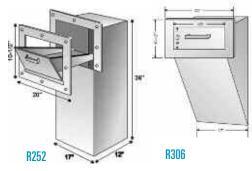




Also Available R291P **Collection Box R291 on** a Pedestal Stand R291







R210 Drop Box R306 Book or Mail Drop Other Models and Custom Chutes Available - Aluminum or Stainless Steel



R227 Collection Box R225 Collection Box Recessed





R292

Pedestals Available







MAILBOXES • DISTRIBUTION BOXES • DROP BOXES • CHUTES COLLECTION BOXES • PRIVATE MAILBOXES • PEDESTAL AND WALL MOUNT

All our mail boxes are built to accommodate your specific requirements Front Load, Rear Load, Wall Mount and Cabinet Style Units available Just choose the style and door size and we will provide a quotation to fit your needs




AILBOXES

The Aspect Line has been created for when appearance is as important as function.

Using premium materials and designed with over 25 years of expertise in the mailroom, the line combines good looks with robust construction.







L444





687

Candlelight



4

Chocolate Pear Tree







Con	Console With Shelf & Locking Doors					
REF	Width	Depth	Height 1	Height 2		
ACU1	36"	30"	30"	36"		
ACU2	48"	30"	30"	36"		
ACU3	60"	30"	30"	36"		
ACU4	72"	30"	30"	36"		



Oper	Open Console With Shelf						
REF	Width	Depth	Height 1	Height 2			
AOCU1	36"	30"	30"	36"			
AOCU2	48"	30"	30"	36"			
AOCU3	60"	30"	30"	36"			
AOCU4	72"	30"	30"	36"			

Computer Work Station With CPU Holder, Roll out Keyboard tray and Mobile Pedestal

Heght1

30

30

Depth

30


30



Des	Desk With Lockable Pedestal					
REF	Width	Depth	Height 1	Height 2		
APD1	36"	30"	30"	36"		
APD2	48"	30"	30"	36"		
APD3	60″	30"	30"	36"		
APD4	72"	30"	30"	36"		



Optional Stainless Steel Top					
REF	Size W x H				
SST1	36 x 30″				
SST2	48 x 30″				
SST3	60 x 30″				
SST4	72 x 30″				



Ref

ADC3 ADC4 Width

60

72



Height 2

36

36

ALL UNITS CAN BE MADE TO YOUR SPECIFIC REQUIREMENTS





0p	Open Bench with Shelf						
REF	Width	Depth	Height 1	Height 2			
APT	S1 36"	30"	30"	36"			
APT	S2 48"	30"	30"	36"			
APT	S3 60"	30"	30"	36"			
APT	S4 72"	30"	30"	36"			



Ореі	n Bench			
REF	Width	Depth	Height 1	Height 2
APT1	36"	30"	30"	36"
APT2	48"	30"	30"	36"
APT3	60"	30"	30"	36"
APT4	72"	30"	30"	36"



	Jnit Riser shelf with 4 le	gs	
REF	Width	Depth	Height
ASR2	25"	15 ¹ / ₂ "	10"
ASR3	36"	15 ¹ / ₂ "	10"
ASR4	48"	15 ¹ / ₂ "	10"
ASR5	60"	15 ¹ / ₂ "	10"



Corner Unit				
REF	W x D x H			
AIU-30"	30 x 30 x 30"			
AIU-36"	30 x 30 x 36"			



Dump Table with Bottom Shelf					
	Ref	Size WxDx	Heght1	Height 2	
Stationary	ADTS1	36x30	30	36	
Mobile	ADTSM1	36x30	30	36	
Stationary	ADTS2	48x30	30	36	
Mobile	ADTSM2	48x30	30	36	
Stationary	ADTS3	60x30	30	36	
Mobile	ADTSM3	60x30	30	36	



Sort Unit Base Stand *Custom heights available					
REF	Width	Depth	Height		
ABS3	36"	15 ¹ / ₂ "	20"		
ABS4	48"	15 ¹ / ₂ "	20"		
ABS5	60"	15 ¹ / 2"	20"		



Mobile Lockable Pedestal *2 drawer pedestal				
REF	W x D x H			
AMLP1	16 ¹ / ₂ x 19 x 22"			





LROOM FURNITURE - ASPECT LINE



NEW COLOURS

Colour Options 1 Majestic Walnut

- 2 Swiss Pear
- 3 Portland Cherry
- 4 Chocolate Maple
- 5 Red Apple
- 6 Java Glow
- 7 Honey Apple
- 8 White
- 9 Bleached Maple
- 10 Natural Maple



*With 15 o	3 Column Unit *With 15 openings *Internal compartment width 11"					
REF	Width	Depth	Height			
A3CW18	36"	15 ¹ /4"	19 ¹ / ₂ "			
A3CW36	36"	15 ¹ /4"	37 ¹ /2"			
A3CW42	36"	15 ¹ /4"	43 ¹ /2"			
* includes 12 wooden shelves						



*With 20 (4 Column Unit *With 20 openings *Internal compartment width 11"					
REF	Width	Depth	Height			
A4CW18	48"	15 ¹ /4"	19 ¹ / ₂ "			
A4CW36	48"	15 ¹ /4"	37 ¹ / ₂ "			
A4CW42	48"	15 ¹ /4"	43 ¹ / ₂ "			
* includes 16 wooden shelves						



Single Column *With 5 openings *Internal compartment width 11"					
REF	Width	Depth	Height		
A1CW18	12"	15 ¹ /4"	19 ¹ / ₂ "		
A1CW36	12"	15 ¹ /4"	37 ¹ /2"		
A1CW42	12"	15 ¹ /4"	43 ¹ / 2"		
* includes 4 wooden shelves					









5 Column Unit *With 25 openings *Internal compartment width 11"					
REF	Width	Depth	Height		
A5CW18	60"	15 ¹ /4"	19 ¹ / ₂ "		
A5CW36	60"	15 ¹ /4"	37 ¹ /2"		
A5CW42	60"	15 ¹ /4"	43 ¹ /2"		
* includes 20 wooden shelves					



Through Sort Unit					
Ref		Width	Depth	Height	
AT3CW36	15 mail slots	36	15.25	37.5″	
AT3CW42	15 mail slots	36	15.25	43.5″	
AT4CW36	20 mail slots	48	15.25	37.5″	
AT4CW42	20 mail slots	48	15.25	43.5″	
AT5CW36	25 mail slots	60	15.25	37.5″	
AT5CW42	25 mail slots	60	15.25	43.5″	

- The Aspect line combines a smart appearance with a robust construction.
- Easily adjustable shelves are available in wood or acrylic.
- All units can be made to your specific requirements please call for details.





3 Column Unit *With 15 openings *Internal compartment width 11"					
REF	Width	Depth	Height		
A3CA18	36"	15 ¹ /4"	19 ¹ / ₂ "		
A3CA36	36"	15 ¹ /4"	37 ¹ / ₂ "		
A3CA42	36"	15 ¹ /4"	43 ¹ /2"		
* includes 12 acrylic shelves					



4 Column Unit *With 20 openings *Internal compartment width 11"					
REF	Width	Depth	Height		
A4CA18	48"	15 ¹ /4"	19 ¹ / ₂ "		
A4CA36	48"	15 ¹ /4"	37 ¹ / ₂ "		
A4CA42	48"	15 ¹ /4"	43 ¹ /2"		
* includes 16 acrylic shelves					



5 Column Unit *With 25 openings *Internal compartment width 11"					
REF	Width	Depth	Height		
A5CA18	60"	15 ¹ /4"	19 ¹ / ₂ "		
A5CA36	60"	15 ¹ /4"	37 ¹ / ₂ "		
A5CA42	60"	15 ¹ /4"	43 ¹ / ₂ "		
* includes 20 acrylic shelves					



Single Column *With 5 openings *Internal compartment width 11"					
REF	Width	Depth	Height		
A1CA18	12"	15 ¹ /4"	19 ¹ / ₂ "		
A1CA36	12"	15 ¹ /4"	37 ¹ /2"		
A1CA42	12"	15 ¹ /4"	43 ¹ /2"		
* includes 4 acrylic shelves					



Acrylic Shelves *Pack of 5 acrylic shelves				
REF	Width	Depth	Height	
ASA	11"	15"	¹ /4"	





MAILROOM FURNITURE - SILVERSTREAM LINE

The Silverstream line combines extra strong 1.25" x 1.25" steel frames, high impact laminate and impact resistant worktops to form an extremely hard wearing and versatile range of modular mailroom furniture.

Main shot shown in grey.





 4142
 947
 961
 807

 Image: Sector of the sector o









Con	Console With Locking Doors & Shelf				
REF	Width	Depth	Height 1	Height 2	
SCU1	36"	30"	30"	36"	
SCU2	48"	30"	30"	36"	
SCU3	60"	30"	30"	36"	
SCU4	72"	30"	30"	36"	



Desk With Lockable Pedestal					
REF	Width	Depth	Height 1	Height 2	
SPD1	36"	30"	30"	36"	
SPD2	48"	30"	30"	36"	
SPD3	60"	30"	30"	36"	
SPD4	72"	30"	30"	36"	



Mail Drop Chute Ref SMDC




Oper	Conso	ole With Sh	elf	
REF	Width	Depth	Height 1	Height 2
SOCU1	36"	30"	30"	36"
SOCU2	48"	30"	30"	36"
SOCU3	60"	30"	30"	36"
SOCU4	72"	30"	30"	36"



Oper	ı Bench	n With She	lf	
REF	Width	Depth	Height 1	Height 2
SPTS1	36"	30"	30"	36"
SPTS2	48"	30"	30"	36"
SPTS3	60"	30"	30"	36"
SPTS4	72"	30"	30"	36"




Casters *2 lockable / 2 standard REF C2LS



Cable Tidy *Gray cable tidy REF SCT





Open Bench						
REF	Width	Depth	Height 1	Height 2		
SPT1	36"	30"	30"	36"		
SPT2	48"	30"	30"	36"		
SPT3	60"	30"	30"	36"		
SPT4	72"	30"	30"	36"		



Corner Unit				
W x D x H				
30 x 30 x 30"				
30 x 30 x 36"				



* 3 sid	i p Table ed splash 6 [°] edged worl	"(H) for dumpin «top	g mail	
REF	Width	Depth	Height 1	Height 2
SDT2	48"	30"	30"	36"
SDT3	60"	30"	30"	36"



*Dual shelf wi *Paper feed sl	Manifest Work Station *Dual shelf with modesty panel *Paper feed slots *2 file drawers + box drawer *CPU Holder					
REF	Size	W x D x H				
SMWS2		48 x 30 x 30"				
SMWS3	SMWS3 60 x 30 x 30"					

* With * PVC e * Manu * Fitted * Shelv	edged worktop Ifactured stee with fully adju	king roll and) I construction Istable feet 5 adjustable c	18" high shelf n compartments	
REF	W x D	Height 1	Height 2	
SPB3	62 x 30″	30"	36"	





Sort Unit Base Stand *Custom heights available						
REF	Width	Depth	Height			
SBS3	36"	15"	20"			
SBS4	48"	15"	20"			
SBS5	60"	15"	20"			
SBS6	72"	15"	20"			



Crank Adjustable Work Station * Easy to use adjusts in seconds * 28" – 36"			
REF	Size W x D x H		
SCAW2	48 x 30 x 28 - 36		
SCAW3	60 x 30 x 28 - 36		





These are our most popular mailsort frames, and are available in a variety of shapes and sizes. Made of strong wire mesh, they are robust and yet they let light through. All units can be made to your specific requirements - please call for details.

WHITE SNAP ON LABELS! DON'T FORGET OUR MAILSORT ACCESSORIES


The second se	1	De	The L	E.
1111	1	11 m	10.1	
110			-YC	
	A.L.	II.	1. ter ***	+1
E-train		and the second second	-	TI
E.	11-1-1-1		in the second	
inter an	-		- Charles	F

32 Compa	rtment Sor	ter Unit	15" D
	REF	W x D >	(H
4 Col Unit 32 mail slots	SM41532	48 x 15 x	: 40"
Add on Column 8 mail slots	SMA158	12 x 15 x	40"
Extra shelf	SS15	12 x 1	5"

bir-

0E

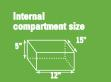
* 34



32 Compa	rtment So	rter Unit 18" D)
	REF	W x D x H	
4 Col Unit 32 mail slots	SM41832	48 x 18 x 40"	
Add on Column 8 mail slots	SMA188	12 x 18 x 40"	
Extra shelf	SS18	12 x 18"	



Unit	
REF	W x D x H
SDT416	48 x 15 x 18"
SDA154	12 x 15 x 18"
SS15	12 x 15"
	REF SDT416 SDA154



* Table sold separately, see page 13



Internal
compartment size
5" 18"
12"

nal partment size	Contract of the second
18"	100000
12"	







Through-Sort Unit * as shown 5 column unit with base and side upright supports. * Complete with 40 adjustable mail slots accessible from front and back of the unit			
	REF	W x D x H	
5 Col Unit 25 mail slots	ST51825	60 x 18 x 40"	
4 Col Unit 20 mail slots	ST41820	48 x 18 x 40"	
3 Col Unit 15 mail slots	ST31815	36 x 18 x 40"	
Extra shelf	SS18	12 x 18"	



Sort Compartment Labels *3 Styles to choose from *Snap on label shown in white *Quick change label shown in yellow *Label with rings shown in red			
REF	Colour	Size W x H	
SLSO	white label	6 x 1"	
SLOC	yellow label	6 x 1"	
SLR	red label	6 x 1"	
Colours 🗌]		





- Direct Sorting Pouch * Heavy duty pouch for postal and courier use up to 25lbs * Fits neatly into unit for direct distribution

* To fit 18" deep mailsort frame				
REF	Width	Depth	Height	
DSP5	11"	17"	5"	
Coloure				

Pouch Holder * For holding direct sorting pouch in open position	
REF	
SPH	
Colours	A STATE AND



Column Lectern *For identifying mailsort column content			
REF	Width	Depth	Height
OHS3	36"	11 ¹ / ₂ "	9"
OHS4	48"	11 ¹ /2"	9"
OHS5	60"	11 ¹ /2"	9"

Sort Unit Table Riser *Custom heights available			
REF	Width	Depth	Height
STR3	36"	15"	10"
STR4	48"	15"	10"
STR5	60"	15"	10"




One Trip Direct Mail Sorter			
	REF	W x D x H	
3 Col Unit 39 Mail Slots 12"(W) x 15"(D) x 3"(H)	SDS339	36 x 15 x 40"	
4 Col Unit 52 Mail Slots 12"(W) x 15"(D) x 3"(H)	SDS452	48 x 15 x 40"	
5 Col Unit 65 Mail Slots 12"(W) x 15"(D) x 3"(H)	SDS565	60 x 15 x 40"	

Designed for one trip mail outs.

Simply insert the courier envelope into the sorting unit. Fill the contents up to the last minute, pull out the envelope seal and send.





UH AUUESSU



Aspect Console with Sort Station			
	Ref	Size W x D x H	
Console with 15 Mail Slots	ACSS1	36 x 30 x 66	
Console with 20 Mail Slots	ACSS2	48 x 30 x 66	
Console with 25 Mail Slots	ACSS3	60 x 30 x 66	



Aspect Bottom Shelf Unit with Sort Station		
	Ref	Size W x D x H
Bottom Shelf Unit with 15 Mail Slots	ABSS1	36 x 30 x 66
Bottom Shelf Unit with 20 Mail Slots	ABSS2	48 x 30 x 66
Bottom Shelf Unit with 25 Mail Slots	ABSS3	60 x 30 x 66



Silverstream Console with Sort Station		
	Ref	Size W x D x H
Console with 24 Mail Slots	SCSS1	36 x 30 x 70
Console with 32 Mail Slots	SCSS2	48 x 30 x 70
Console with 40 Mail Slots	SCSS3	60 x 30 x 70



Silverstream Bottom Shelf Unit with Sort Station		
	Ref	Size W x D x H
Bottom Shelf Unit with 24 Mail Slots	SBSS1	36 x 30 x 70
Bottom Shelf Unit with 32 Mail Slots	SBSS2	48 x 30 x 70
Bottom Shelf Unit with 40 Mail Slots	SBSS3	60 x 30 x 70





Aspect Open Bench Unit with Sort Station			
Ref Size W x D x H			
Open Bench Unit with 15 Mail Slots	APSS1	36 x 30 x 66	
Open Bench Unit with 20 Mail Slots	APSS2	48 x 30 x 66	
Open Bench Unit with 25 Mail Slots APSS3 60 x 30 x 66			



Aspect Console with Sort Station		
	Ref	Size W x D x H
Console with 15 Mail Slots	ACSS1E	36 x 30 x 66
Console with 20 Mail Slots	ACSS2E	48 x 30 x 66
Console with 25 Mail Slots	ACSS3E	60 x 30 x 66



Silverstream Open Bench Unit with Sort Station		
	Ref	Size W x D x H
Open Bench Unit with 24 Mail Slots	SPSS1	36 x 30 x 70
Open Bench Unit with 32 Mail Slots	SPSS2	48 x 30 x 70
Open Bench Unit with 40 Mail Slots	SPSS3	60 x 30 x 70



Aspect Console with Wire Sort Station		
	Ref	Size W x D x H
Console with 24 Mail Slots	ACWS1E	36 x 30 x 70
Console with 32 Mail Slots	ACWS2E	48 x 30 x 70
Console with 40 Mail Slots	ACWS3E	60 x 30 x 70



Aspect Console with Sort Station on Riser		
	Ref	Size W x D x H
Console with 15 Mail Slots	ACSS1R	36 x 30 x 77
Console with 20 Mail Slots	ACSS2R	48 x 30 x 77
Console with 25 Mail Slots	ACSS3R	60 x 30 x 77



Aspect Console with Wi	re Sort Sta	tion on Riser
	Ref	Size W x D x H
Console with 24 Mail Slots	ACWS1R	36x30x76
Console with 32 Mail Slots	ACWS2R	48x30x76
Console with 40 Mail Slots	ACWS3R	60x30x76



Silverstream Consol	e Unit with	Sort Station on Riser
	Ref	Size W x D x H
Console with 24 Mail Slots	SCSS1R	36x30x76
Console with 32 Mail Slots	SCSS2R	48x30x76
Console with 40 Mail Slots	SCSS3R	60x30x76



Metal Console with Sort Station on Riser		
	Ref	Size W x D x H
Console with 15 Mail Slots	MCSS1R	36x30x70
Console with 20 Mail Slots	MCSS2R	48x30x70
Console with 25 Mail Slots	MCSS3R	60x30x70





Aspect Sort S * Free Standing Sort mounted on an al 8"(H) Riser * Easily adjustable sh	Station I welded
increments * Shelves available i Ref ASW or Acryli * Additional Shelves	c ASA
REF	WxDxH
ASSW3 includes 24 wooden shelves	36 x 15 x 71
ASSW4 includes 32 wooden shelves	48 x 15 x 71
ASSW5 includes 40 wooden shelves	60 x 15 x 71
ASSA3 includes 24 acrylic shelves	36 x 15 x 71
ASSA4 includes 32 acrylic shelves	48 x 15 x 71

ASSA5 includes 40 acrylic shelves

60 x 15 x 71

Silverstream Sort Station * Free Standing Sort Station mounted on an all welded

- 8"(H) Riser * Shelves adjustable in
- 1" increments * Additional Shelves available REF SS15

REF	W x D x H
SSS3 includes 36 shelves	36 x 15 x 72
SSS4 includes 48 shelves	48 x 15 x 72
SSS5 includes 60 shelves	60 x 15 x 72

	1	-	
		- Dr	-
	1		
TITT			
	7	1-1-1-1	
		see a	Ť
	THE		
1117	(transfer	Lange Land	
£	for the second		
1 10		a the lat	
1			1





Supply/Copy Room Station

Create your own style wallmount cabinets to store stationary
supplies or add a Silverstream or Aspect Sorter insert for
added flexibility
Custom Sizes available

Ref		Size W x D x H
Silverstream Colors	SCRSS	30 x 12 x 36
Aspect Colors	SCRSA	30 x 12 x 36



Supply Station * Lockable Free Standing Storage Cabinet to store stationary supplies or add a Silverstream or Aspect Sorter insert for added flexibility

Ref	Size W x D x H
SSFS	36 x 24 x 72



Silverstream File & S	Store Station	with Mail Sorter
	Ref	Size W x D x H
Cabinet/ Lateral File + Sort Unit with 24 Mail Slots	FSSS1	36 x 30 x 70
Cabinet/ Lateral File + Sort Unit with 32 Mail Slots	FSSS2	48 x 30 x 70
Cabinet/ Lateral File + Sort Unit with 40 Mail Slots	FSSS3	60 x 30 x 70



Silverstream File Station with Mail Sorter		
	Ref	Size W x D x H
Open File Station + Sort Unit with 24 Mail Slots	FSSPT1	36 x 30 x 70
Open File Station + Sort Unit with 32 Mail Slots	FSSPT2	48 x 30 x 70
Open File Station + Sort Unit with 40 Mail Slots	FSSPT3	60 x 30 x 70



Aspect File & Store	e Station with	Mail Sorter
Ref	Size W x D x H	
Cabinet/ Lateral File + Sort Unit with 15 Mail Slots	FSSA1	36 x 30 x 67
Cabinet/ Lateral File + Sort Unit with 20 Mail Slots	FSSA2	48 x 30 x 67
Cabinet/ Lateral File + Sort Unit with 25 Mail Slots	FSSA3	60 x 30 x 67



Aspect File Station	with Mail Sort	er
	Ref	Size W x D x H
Open File Station + Sort Unit with 15 Mail Slots	FSAPT1	36 x 30 x 67
Open File Station + Sort Unit with 20 Mail Slots	FSAPT2	48 x 30 x 67
Open File Station + Sort Unit with 25 Mail Slots	FSAPT3	60 x 30 x 67



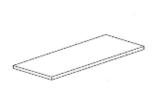


Design your own Base cabinets and pick your own work surface to suit your needs

Worksurfaces



Worksurfaces to cover up to 30" deep compartments



Worksurfaces to cover up to 24" deep compartments



Worksurfaces to cover up to 18" deep compartments

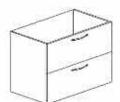
Pedestals & Lats Floor supported



2 File



2 Box, 1 File



2 Drawer Lateral

Storage Units



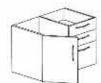
Closed Storage



Personal Pedestal, 2 Box Right



Personal Pedestal, 2 Box Left



Personal Combo Storage Left



Personal Combo Storage Right

FILE & STORE MAIL STATIONS

NEW!

Design your own Case Work Cabinets. Available in 10 colours, 32 Door styles and dozens of sizes to meet every room configuration.



CABINET COLOUR OPTIONS

- 1 Majestic Walnut
- 2 Swiss Pear
- 3 Portland Cherry
- 4 Chocolate Maple
- 5 Red Apple

- 6 Java Glow
- 7 Honey Apple
- 8 White
- 9 Bleached Maple
 - 10 Natural Maple

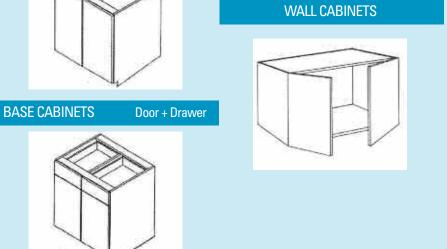


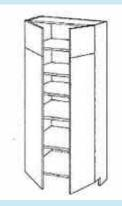
Cabinet Construction Specifications

Gables:	5/8" thickness melamine
Backs:	5/8" thickness melamine
Drawer Bottoms:	1/2" thickness melamine
Shelves:	5/8" thickness melamine
Doors:	As per individual specification
Hinges:	6 way adjustable clip on hinge
Drawer Slides:	Steel Sided, fully adjustable



MAILROOM MATTERS





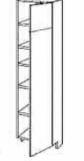
TALL CABINETS

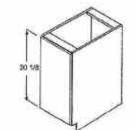


Full height door



IALL	CABINETS
WIDTH	12″ 15 1/4″ 18 3/4″ 21 1/4″ 24″ 26 3/8″ 30 ¼″
DEPTH	12" ,, 24"
HEIGHT	84" 87" 90" 93" 96"





WALL CABINETS

12", 15", 24"

width Depth

HEIGHT

12" 15 1/4" 18 3/4" 21 1/4", 24" 26 3/8" 30 ¼"

24" 27" 30" 33" 36" 39" 42"

BASE	CABINETS
WIDTH	12" 15 " 18" 21" 24" 27" 30" 33" 36" 39" 42"
DEPTH	23 ½″
HEIGHT	34 ¾″



23



Large Volume Sorter			
	Ref	Size W x D x H	
3 Column Unit 15 Mail Slots 14"(W) x 18"(D) x 12"(H)	BMS315	43 ¹ / ₂ x 18 x 72	
4 Column Unit 20 Mail Slots 14"(W) x 18"(D) x 12"(H)	BMS420	57 ¹ / ₂ x 18 x 72	
5 Column Unit 25 Mail Slots 14″(W) x 18″(D) x 12″(H)	BMS525	71 ¹ / ₂ x 18 x 72	



Mobile Bulk S	Sort Unit
* Heavy-duty tubula	ir posts
* 4 Easy adjustable	Slanted Shelves
* 5" swivel casters 2	2 directional, 2 with brake
Ref	Size W x D x H
MBSU3	36 x 18 x 63
MBSU4	48 x 18 x 63

MBSU5

BRANCH MAIL SORTER

Designed specifically for large mail users Our new self-locking independent shelf system provides users with the flexibility of direct to sort bags in a variety of sizes or using the system as an internal large sort operation



BRANCH BAGS COMPLETE WITH TAMPER EVIDENT SEALING SYSTEM -SEE PAGE 36 FOR DETAILS



Size W x D x H

36 x 18 x 63

48 x 18 x 63

60 x 18 x 63

Bulk Sort Unit * Heavy-duty tubular posts. * 4 Easy adjustable Slanted Shelves


Ref BSU3

BSU4

BSU5



Buik Tud Carl		
	Ref	Size W x D x H
Two Slant Shelves, Heavy Duty	BTC4	48 x 18 x 37
Tubular posts, 5″ swivel casters 2 directional, 2 with breaks	BTC5	60 x 18 x 37



60 x 18 x 63

Mobile Bulk Tub Unit * Heavy-duty all welded tubular steel unit with 5" swivel casters 2 directional, 2 with brakes	
Ref	Size W x D x H
MBT3	36 x 18 x 37
MBT4	48 x 18 x 37
MBT5	60 x 18 x 37





Modular Shelving Starter Unit

Develop your storage system with a SMS Starter Unit.

Each Starter unit consists of four posts, four shelves and plastic clips. Choose the shelf size that fits your requirements from the chart below



Starte	er Unit 7	4″ (H)			
Size	Model	Size	Model	Size	Model
18 x 42	1842C	21 x 42	2142C	24 x 42	2442C
18 x 48	1848C	21 x 48	2148C	24 x 48	2448C
18 x 54	1854C	21 x 54	2154C	24 x 54	2454C
18 x 60	1860C	21 x 60	2160C	24 x 60	2460C
18 x 66	1866C	21 x 66	2166C	24 x 66	2466C
18 x 72	1872C	21 x 72	2172C	24 x 72	2472C

Add-on Unit

Increase your storage space by purchasing an Add-on unit.

Each Add-on unit consists of two posts, four shelves, plastic clips and eight S-hooks, which saves the cost of purchasing two additional posts.



Add-o	on Unit 7	'4″ (H)			
Size	Model	Size	Model	Size	Model
18 x 42	A1842C	21 x 42	A2142C	24 x 42	A2442C
18 x 48	A1848C	21 x 48	A2148C	24 x 48	A2448C
18 x 54	A1854C	21 x 54	A2154C	24 x 54	A2454C
18 x 60	A1860C	21 x 60	A2160C	24 x 60	A2460C
18 x 66	A1866C	21 x 66	A2166C	24 x 66	A2466C
18 x 72	A1872C	21 x 72	A2172C	24 x 72	A2472C



Addit	ional Wi	ire Shelf			
Size	Model	Size	Model	Size	Model
18 x 42	S1842C	21 x 42	S2142C	24 x 42	S2442C
18 x 48	S1848C	21 x 48	S2148C	24 x 48	S2448C
18 x 54	S1854C	21 x 54	S2154C	24 x 54	S2454C
18 x 60	S1860C	21 x 60	S2160C	24 x 60	S2460C
18 x 66	S1866C	21 x 66	S2166C	24 x 66	S2466C
18 x 72	S1872C	21 x 72	S2172C	24 x 72	S2472C

MAILROOM MATTERS

UULAH SHELVING





SMS1 Mail Cart * All welded tubular frame * Rotating front disc bumpers * Two fully removable baskets		
Ref SMS1	Size W x D x H	
Cart	23 x 29 x 39 ¹ / ₂	
Top Basket	18 x 14 x 11	
Bottom Basket	18 x 14 x 11	
Wheel Diameter	front 5" back 8"	
Stock Colour		



Rear Basket * For use with all SMS series carts		
Ref RBSK	Size W x D x H	
Basket	13 x 7 x 16	
Stock Colour		



SMS2 Mail Cart * All welded tubular frame * Rotating front disc bumpers * Two fully removable baskets * NEW ergonomic handle	
Ref SMS2	Size W x D x H
Cart	23 x 29 x 37
Top Basket	18 x 24 x 11
Bottom Basket	18 x 20 x 6
Wheel Diameter	front 5″ back 8″
Stock Colours	



Lockable File Box		
Ref	FITS	
SMS2LB	SMS2 cart	
SMS4LB	SMS4 cart	
SMS5LB	SMS5 cart	



SMS4 Mail Cart * All welded tubular frame * Rotating front disc bumpers * Two fully removable baskets * NEW ergonomic handle		
Ref SMS4	Size W x D x H	
Cart	23 x 44 x 37	
Top Basket	18 x 36 x 11	
Bottom Basket	18 x 30 x 6	
Wheel Diameter	front 5" back 8"	
Stock Colours		




Basket Covers * 18oz Durable PVC Nylon Covers keep your files dry and secure when locked using our dual zip system * Flap design allows easy access to files * Available in see through or opaque material							
Ref	Size W x D x H						
BC1T	18 x 14 x 11						
BC2T	18 x 24 x 11						
BC4T	C4T 18 x 36 x 11						
BC5T	18 x 36 x 11						
Stock Colours	and transparent						

HFT

transparent









Ref

Stock Colour



SMS5 Mail Cart * All welded tubular frame * Independent rotating front disc bumpers * Heavy duty 8" front 4 bolt casters * 16" rear wheels						
* New ergonomic	handle					
Ref	Size W x D x H					
SMS5	27 x 43 x 37					
Top Basket	Top Basket 18 x 36 x 11					
Bottom Basket 18 x 30 x 6						
Stock Colour						



SMS6 Mail Cart * All welded tubular frame * Independent rotating front disc bumpers * Heavy duty 8° front 4 bolt casters * 16° Rear wheels * New ergonomic handle * 48° Capacity						
Ref SMS6	Size W x D x H					
Cart	27 x 54 x 37					
2 Top Baskets 18 x 24 x 11						
Bottom Basket 18 x 45 x 6 Stock Colour						



Assembly required

EMC Cart * Chrome wire cart with donut bumpers * Tubular frame with baskets				
Ref EMC	Size W x D x H			
Cart	18 x 36 x 38			
Top Basket	18 x 36 x 11			
Bottom Basket	18 x 36 x 6			
Wheel Diameter	front 5″ back 5″			



Assembly required

* Versatile fla transport of * All plastic d	Flat Shelf Cart * Versatile flat shelf designed for transport of oversized bulky items * All plastic design. Sturdy construction * Capacity 400 lbs					
Ref	Size W x D x H					
FSCR1	38 x19.25 x 33.25					
FSCR2	FSCR2 44 x 25.50 x 33.25					



Assembly required

	ng keeps items secure. esign. Sturdy construction
Ref	Size W x D x H
UCR1	30 x 16 x 32
UCR2	36 x 24 x 32



Wire Utility Cart * Available with 2 or 3 shelves * Capacity 400 lbs			
Ref	Size W x D x H		
CUC2 (2 shelves)	36 x 24 x 38		
CUC3 (3 shelves)	36 x 24 x 38		

F		P
100		64
1		
15	Ang 1	

Mobile Mail Sack Holder * Contour design, rounded corners * Holds mail sacks in open position				
REF	Size W x D x H			
SH1 (single)	17 x 16 x 44			
SH2 (double)	31 x 16 x 44			
Stock Colour				











Easy Access StarCart * 5" threadguard casters in diamond or corner pattern * Easy access sidewall							
Stock Colour							
Model No.	BU.	Cubic Feet	lnside LxWxH	Outside LxWxH	Max. Load	Shippin Weight	
165 B	18	21	41x27x32″	46x31x39″	900	75	
185 B	21	24	58x27x32″	63x31x39″	900	100	



H.D.Elevated StarCart * 4" swivel threadguard casters * Powder coated steel frame * Removable plastic body								
Stock Co	olour							
Model No.	BU.	Cubic Feet	Inside LxWxH	Outside LxWxH	Max. Load	Shipping Weight		
310 E	4	5	35x23x10″	39x27x29″	800	55		
320 E	2	3	45x22x5″	48x24x34"	800	60		
330 E	7	9	45x22x15"	48x24x34″	1000	70		



Regular StarCart * 4î threadguard casters in diamond pattern * Treated plywood undercarriage							
Stock Colour							
Model No.	BU.	Cubic Feet	lnside LxWxH	Outside LxWxH	Max. Load	Shipping Weight	
125 B	10	12	35x23x25î	39x27x29î	800	50	
135 B	12	15	37x25x26î	41x29x31î	800	55	
145 B	16	16	38x26x28î	43x31x33î	800	60	



Star Cart with Spring Platform * 4" threadguard casters * Treated plywood undercarriage * Spring Loaded insert lowers and raises contents		
Ref	Size W x D x H	
SP125B	39 x 27 x 29	
SP135B	41 x 29 x 31	
SP145B	43 x 31 x 33t	



Auto Level Cart
* Ergonomically designed
* Calibrated springs raise the base
* Mail is presented at constant height
* Capacity 165 lbs
Ref MALT1 Size W x D x H
36 x 29 x 36



Star Cart with lockable Hinged Lid * 4" threadguard casters * Treated plywood undercarriage			
* Lockable Hing	ed lid		
Ref	Size W x D x H		
HL125B	39 x 27 x 29		
HL135B	41 x 29 x 31		
HL145B	43 x 31 x 33		



Jumbo StarCart *6" threadguard casters in diamond or corner pattern * Easy access sidewall * Treated plywood undercarriage						
Stock C	olour					
Model	BU.	Cubic	Inside	Outside	Max.	Shipping
No.		Feet	LxWxH	LxWxH	Load	Weight
840B	30 38	60″ x	40″ x 28″	62″ x 44″ x 3	8″ 120)0 180
850B	48 60	62″ x	42″ x 42″	65″ x 45″ x 5	4″ 150	0 200



Dual Purpose	Hand T	ruck
REF	Wheel	Caster
DPH1 Semi-Pneumatic	8″	3″
DPH2 Full Pneumatic	10″	5″
DPH3 Semi-Pneumatic	10″	5″





Steel Deck Platform Truck * Steel deck reinforced with 2 x 1 rectangular channels for extra strength * 5" Rubber casters, crossbar handle

Ref	Size W x D
SDPT1	24 x 36
SDPT2	24 x 48



Aluminum Platform Truck * Lightweight aluminum platform truck weighs 40% less than steel * 8" x 2" Rubber casters, crossbar handle * Capacity 2000 lbs		
Ref	Size W x D	
ADPT1	24 x 36	
ADPT2	24 x 48	



Platform Truck * Heavy duty plastic platform truck 6" x 2" Rubber casters, crossbar handle * Capacity 1000 lbs REF Size W x D PT1 24 x 36 PT2 24 x 48





We stock	ated Plastic the three most con d plastic with wire	mmon sizes of nes		
Stock	Inside Dim.	Inside Dim.	Depth	Stack of
No.	(Ton)	(Bottom)		10 Stands

NU.	(inh)	(Durronn)		
3100 General Use: Pe	14.25 x 10.25" fect for standard pape	12 x 9" r storage	8″	26″
3200 General Use: Ne	17.5 x 12.5" sts with existing Posta	15 x 10.5" I Tote	11″	30″
3300 General Use: Ne	23.5 x 20.5" sts with existing UPS I	21.25 x 18.25" Bulk Tote	11″	40″



Anti-Fatigue Matting * Overall thickness 3/8 * Slip resistant pebble surface	
Ref	Size W x L
AFM1	2' x 3'
AFM2	3′ x 5′
AFM3	3' x 10'
Colours	



SMS pouches and bags are used around the world by individuals, private companies and the public sector for reasons as diverse as protecting blood samples, securing important documents, transporting machine parts and handling cash

SMS POUCHES AND BAGS



Our locking system is a simple and user-friendly tamper evident sealing system - see opposite page for details.



With our sealing system, the broken part of the seal falls free from the locking device- this prevents jamming which in turn prolongs the life of the bag.



We use high quality PVC coated nylon, 1000 D cordura and 420 nylon material for our bags, which adds to their long life while protecting the contents

The reusability, long life and user-friendliness of our bags makes them more cost effective than the cheapest of alternatives.



Ø

tear & burst

free pri

Our bags will protect your contents against rain, snow... or even spilt coffee!

For extra protection, we can make bags with padded lining, impact protectors, foam inserts – anything you need to protect your contents.

Unlike paper envelopes, our pouches and bags won't tear or burst, giving you peace of mind that your contents will arrive in pristine condition.



COLOURS

Our standard bags are available in a variety of colours. Not all of these colours are held in stock – you'll see the stock colours next to each bag in this catalogue.

And don't forget, if you want a bag that isn't one of our standard colours, we can custom make one for you.

PRINT

All of our bags can be printed with your logo or other information. A one time silk screen set-up charge would apply + the cost of print per bag.



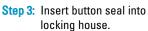


Whether you're sending documents in the mail, courier, storing or transporting sensitive items, handling cash-or need to secure any type of item- then by using our tamper evident bag and security seal you can be sure the item is safe.

HOW DOES IT WORK?







08473 AG





HUW DUES		
Step 1: Insert contents an bag closed.	nd zip Step 2: Place zip puller into Step 3: Insert button seal into To open: Lift zip puller position. locking house. until seal breaks	
		INENT CECHRITY CEAI C
-	ebris build-up. The broken part of the seal falls free from the locking house-which plongs the life of the bag and greatly simplifies handling time.	S AI
PRODUCT CODE	VSP PLAIN BUTTON SEALS Plain seals come in boxes of 500 seals. Minimum order 1,000 seals (2 boxes)	ENIC
COLOURS	Blue, Red, Black	
PRODUCT CODE COLOURS	VSN NUMBERED BUTTON SEALS each seal is printed with a unique 6 digit number for added security. Numbered seals come in boxes of 500 seals. Minimum order 1,000 seals (2 boxes) Blue, Red, White	
PRODUCT CODE	VSNL PERSONALIZED BUTTON SEALS Each seal is printed with up to 6 letters from your Company name Personalized seals come in boxes of 500 seals. Minimum order 50,000 seals (100 boxes) Blue, Red, White, Green, Orange, Yellow	
Padlock seals * Easy to insert and remove se Material: Delrin 1000 per box REF SMPS Stock colours	eal Size 3/16" x 7" Long 1000 per box RF SMUS Stock colours	





 Short Edge Zip Mailing Pouch

 * Lightweight 10oz PVC Nylon

 * Inside access address window & waybill pocket

 Ref
 Size
 W x H

 CVF1
 Small
 10 x 14

 CVF2
 Medium
 14 x 16

 CVF3
 Large
 14 x 20

 Stock Colours
 Medium
 14 x 20



Extended Zip Premium Pouch

 * 18 oz Heavyweight PVC Nylon material * Inside access address window & waybill pocket 				
REF	Size	W x D x H		
ZG2	Small	16 x 12 x 3î″		
ZG3	Medium	18 x 14 x 3″		

ZG3	Medium	18 x 14 x 3″	
ZG4	Large	20 x 16 x 3"	
Stock Colours			



Security Bulk Mail Bag * Heavy duty 18oz PVC coated nylon * Inside access address window * Tamper evident zip closure			
REF	Size	W x H x D	
SBMB1	Small	14 ¹ / ₂ x 16 x 8"	
SBMB2	Medium	14 ¹ / ₂ x 22 x 8"	
SBMB3	Large	14 ¹ / ₂ x 27 x 8"	
Stock Colours			

20 mmas	
3007Mile	
Sec. 18	
M	The second
Massonajas	

Long Edge Zip Mailing Pouch * Lightweight 10oz PVC Nylon * Address window and waybill pocket			
REF	Size	W x H	
VCF2	Small	16 x 14	
VCF3	Medium	18 x 14	
VCF4	Large	20 x 16	
Stock Colours			



Extended Zip Pouch * Durable 18oz PVC Nylon * Inside access address window & waybill pocket			
REF	Size	WxDxH	
BV1	Small	14 x 10 x 4"	
BV2	Medium	16 x 12 x 4″	
BV3	Large	18 x 14 x 4″	
Stock Colours			



Top Edge Zip Pouch * 18oz Heavyweight PVC Nylon material * Inside access address window & waybill pocket			
REF	Size	W x D x H	
CG2	Small	16 x 12 x 3″	
CG3	Medium	18 x 14 x 3″	
Stock Colours			



Media Mailer		
* Lightweight 10oz PVC Nylon		
* Address window &	waybill pocket	
REF	W x D x H	
MCM2	13 x 13 x 3	
Stock Colours		



Large Reinforced Transport Bag * Rugged 18oz PVC coated nylon with reinforced double bottom * Inside access address window * Comfort carrying handles		
REF Size W x H x D		
RTB2	20 x 24 x 5″	
Stock Colours		



Large Volume Mailing Pouch * 18oz Heavyweight PVC Nylon material * Inside access address window & waybill pocket * With reinforced handles			
REF	Size	W x D x H	
VCS2	Small	20 x 14 x 8"	
VCS3	Medium	22 x 12 x 10"	
VCS4	Large	23 x 16 x 12"	
Stock Colours			

SMS



Clear Mail Wallet * 12ga Clear Vinyl Material * Inside access address window * Top edge zip		
REF	Size W x H	
CMW1	12 x 9	
CMW2	14 x 11	
Stock Colour Clear		



Internal Zip Mailing Pouch * Inside access address window * Colour coded ID strip		
REF	Size W x H	
IZM1	14x10	
IZM2	16x12	
Stock Colours		



Ultra Light Internal Wallet * 3.5 oz Clear Fabrene Material * Inside access address window * Colour coded ID flap		
REF	Size W x H	
UL1	15 x 12	
UL2	16 x 14	
Stock Colours		



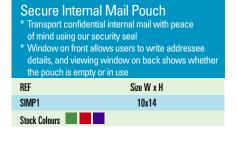


Internal Mailing Pouch * 14 oz polynosic clear front with solid colour back and flap * Inside access address window * Velcro closure * Available with or without gusset					
REF	Size	W x H x D	REF	Size	WxHxD
IVW1	Small	10 x 14″	IVW1G	Small	10 x 14 x 2"
IVW2	Medium	12 x 16″	IVW2G	Medium	12 x 16 x 2″
IVW3	Large	18 x 14″	IVW3G	Large	18 x 14 x 2″
Stock Colours		other colours available			



* Velcro closure * Available with or without gusset						
REF	Size	W x H x D	REF	Size	WxHxD	
IV1	Small	10 x14"	IV1G	Small	10 x 14 x 2"	
IV2	Medium	12 x16″	IV2G	Medium	12 x 16 x 2″	
IV3	Large	18 x14″	IV3G	Large	18 x 14 x 2″	
Stock Colours		other colours available				







Courier / Delivery Bag		
* Durable 1000D cordura material		
* Inside pocket		
* Zipper closure + velcro flap		
* Adjustable padded shoulder strap		
REF	W x H x D	
CDB1	20 x 15 x 8"	
Stock Colours		



Easy Load Bulk * 18oz PVC nylon mater * 3 sided zip opening to * Handles with easy gri * Window and pocket	ial p	
REF	W x H x D	
ELB1	18 x 12 x10"	
Stock Colours		





Reinforced Transport Bag *#10 heavy duty canvas material * With reinforced double bottom * Wide comfort carrying handles		
REF	Size W x H x D	
RTB3	21 x 17 x 4″	
Stock Colours		





Collapsible Mail Bag			
* Sides collapse for easy	* Sides collapse for easy storage		
* wide mouth opening	* wide mouth opening		
*Seal for tamper evidence	*Seal for tamper evidence protection		
* Durable 18oz PVC Material			
* Internal ID window and courier pocket			
REF Size W x H x D			
CMB1	22 x12 x 10		
Stock Colours			

Heavy Duty Security Bag * 18oz heavy weight PVC Nylon Material * Tamper evident zip closure * Address window & waybill pocket * Reinforced bottom			
REF	Size	W x H x D	
HSB1	Small	18 x 17 x 2″	
HSB2	Large	19 x 28 x 3″	
Stock Colours			



Secure File Storage Bag - Opaque
* This tamper evident pouch is designed to hold
confidential office documents
* Durable 18oz PVC Material
* Internal ID window

REF	Size	W x H x D	
SFS01	Small	14 x 10 x 3	
SFS02	Medium	16 x 12 x 4	
SFSO3	Large	18x14 x 5	
Stock Colours			



Secure File Storage Bag - Clear * This tamper evident pouch is designed to hold confidential office documents * Durable 1802 PVC Material

^ Internal ID window				
REF	Size	W x H x D		
SFSC1	Small	14 x10 x 3		
SFSC2	Medium	16x12 x 4		
SFSC3	Large	18x14 x 5		
Stock Colour	Clear			



evident

cusable cover coortin



Secure Cash in Transit Smoke Bag

* This tamper evident pouch comes with anti-theft smoke holes
 * Durable 18oz PVC Material

* Internal ID window				
REF	Size	W x H x D		
SCTSB1	Small	14 x 10 x 8		
SCTSB2	Medium	16 x 12 x 8		
SCTSB3	Large	18 x 14 x 8		
Stock Colours				



ATM Bag * Durable 18oz PVC Nylon Material * Inside access address window * Double stitched with inside binding * Tamper evident locking system		
REF	Size W x H x D	
ATM1	16 x 12 x 4"	
ATM2	16 x 12 x 10"	
Stock Colours		



Reinforced Transport Bag * Durable 1000D cordura mat'l * With reinforced base * Inside access address window * Comfort carrying handles	
REF	Size W x H x D
RTB1	18 x 17 x 5″
Stock Colours	



Armored Car Carry Tote * Durable 1000 D Cordura Nylon Material * 18oz Double bottom for added ware *Comfort carrying handles

Size W x H x D

15 x 16 x 12

18 x 16 x 12

REF

ACCT1

ACCT2

Stock Colour Navy

Merchandise Control Bag * 10 oz PVC Nylon material * Available in three closure systems * Tamper evident seal, Grommet or				
Key zip system REF Closure W x H				
MCB1-S	seal	14 x 20″		
MCB1-G	G grommet 14 x 20"			
MCB1-K	-K key 14 x 20"			
MCB2-S	MCB2-S seal 20 x 14"			
MCB2-G	grommet	20 x 14″		
MCB2-K	key	20 x 14″		
Stock Colours				

MAILROOM MATTERS



Armored Car Bag * 18oz heavy weight PVC Nylon Material * Tamper evident zip closure * Address window & waybill pocket * Reinforced bottom		
REF	W x H x D	
ACB1	16 x 16 x 4"	
ACB2	16 x 12 x 12"	
Stock Colours		



Secure Cash Bag * 18oz heavy weight PVC Nylon Material * Tamper evident zip closure * Inside access address window			
REF	Size	WxHxD	
CCB1	Small	10 x 10 x 2"	
CCB2	Medium	12 x 12 x 2″	
CCB3	Large	14 x 14 x 2"	
Stock Colours			



Float Bag * Cashiers float bag w * 7 fold over pockets fo * canvas material	
REF	Size W x H x D
CFB1	7 x 8″
Stock Colours	

' SECURITY BAGS

tamper) durab resistant weather resistant Ô rotect Ø 35



 Branch Mailing Bag

 * Durable Cordura Nylon Material

 * Inside access address window

 * Reinforced handles

 * Double stitched with inside binding

 * Tamper evident locking system

 REF
 Size W x H x D

 BMB
 12 x 11 x 17"

 Stock Colours
 Image: Colour Stock Colours



Top Short Edge Zip			
Mailing Pouch			
* Durable 420 Nylon Material * Inside access address window			
^ Inside acce	ess address wi	ndow	
REF	Size	W x H x D	
TES1	Small	10 x 14	
TES2	Medium	12 x 16	
Stock Colours			



Ultra Light Internal Wallet * 3.5 oz Clear Fabrene Material * Inside access address window * Colour coded ID flap		
REF	Size W x H x D	
UL1	15 x 12″	
UL2	16 x 14″	
Stock Colours		



Proof Bag * Durable Cordura Nylo * Inside access address * Reinforced handles * Double stitched with i * Tamper evident lockin	s window nside binding
REF	Size W x H x D
BPB1	16 x 11 ¹ / ₂ x 3"
BPB2	16 x 12 x 10"
Stock Colours	

Top Long Edge Zip

Stock Colours

REF

TEL1

TEL2

Mailing Pouch *Durable 420 Nylon Material * Inside access address window

Size

Small

Medium

WxHxD

14 x 10

16 x 12



Collapsible Carrier Bag			
* Collapsible sides for ea	asy storage		
* Wide mouth opening			
* Seal for tamper eviden	* Seal for tamper evident protection		
* Internal ID window			
* Cordure nylon with 18oz PVC double bottom			
REF	Size W x H x D		
CACB1	17.5 x 10 x 10.5		
Stock Colours			



Internal Zip Mailing Pouch * Durable 10oz Polynosic Material * Inside access address window * Colour coded ID flap		
REF	Size W x H x D	
IZM1	14 x 10"	
IZM2	16 x 12″	
Stock Colours		



Metered Mail Bag * 3.5 oz Clear Fabrene Material		
* Top edge zip closure * Inside access address window		
REF	Size W x H	
MMB1	16 x 10″	
Stock Colour Clear		









Transit Bag * Durable PVC Nylon * Inside access addre * Reinforced handles * Tamper evident lock	ess window
REF	Size W x H x D
BTB	16 x 12 x 3"
Stock Colours	



Soft Cheque Bag - Small * Manufactured from 420 nylon with solid or clear front and address window 3 x 5"		
	REF	W x H x D
Clear Top	SCSC	8 x 8 x 4 ¹ / ₂ "
Solid Top	SCSS	8 x 8 x 4 ¹ / ₂ "
Clear Reinforced Top	SCSR	8 x 8 x 4 ¹ /2"
Stock Colours		



Soft Cheque Bag - Large *Manufactured from 420 nylon with solid or clear front and address window		
	REF	W x H x D
Clear Top	SCLC	8 x 16 x 4 ¹ / ₂ "
Solid Top	SCLS	8 x 16 x 4 ¹ / ₂ "
Clear Reinforced Top	SCLR	8 x 16 x 4 ¹ / ₂ "
Stock Colours		

ag ion



Personal Property Bag * This tamper evident pouch is designed to hold personal property * Durable Clear 14oz PVC Material * Large ID window	
REF	Size W x H x D
PPB1	14 x 10
PPB2	16 x 12
Stock Colour Clear	



Personal Property Bag		
with Gusset		
* This tamper evident pouch is designed to		
hold personal property		
* Durable 18oz PVC Mat	erial	
* Large ID window for listing contents of bag		
REF	W x H x D	
PPB1G	14 x 10 x 3	
PPB2G	16 x 12 x 3	
Stock Colours		



hold personal property * Durable Clear 14oz PVC Material * Large ID window for listing contents of the start of th	Personal Property Bag with Drug Pouch * This tamper evident pouch is designed		
PPBD1 15 x 19	* Durable * Large ID	Clear 14oz PVC I window for listin	ng contents of b
	REF		W x H x D
Stock Colour Clear			
	PPBD1		15 x 19
		r Clear	15 x 19

ALL BAGS HIPAA COMPLIANT



Hospital Medical Records Bag * Seal for tamper evident protection * External pocket + internal ID window * 18 oz PVC nylon	
REF	Size W x H x D
HMR2	16 x 12 x 3"
HMR3	18 x 14 x 3"
Stock Colours	



X-Ray Bag	
* Seal for tamper evident protection	
* Internal ID window	
* 18oz PVC Nylon	
REF	Size W x H x D
XRB1 20 x 18 x 3î	
Stock Colour	



* Commun doctor to our tamp	I Messenger Pouch cate from ward to ward, or doctor with peace of mind using er evident seal system. rnal ID windows Nylon
REF	Size W x H
HMP2	16 x 12
Stock Colours	

38



Transparent Le * Seal for tamper evi * 18oz Transparent P	ident protection
documents don't ge * Extra strong Handle	et left behind.
REF	Size W x H x D
TIC1	19 1/2 x 12 1/2 x 14



* Patient re easily trai * Medical r * Easy store	cords remainsported ecords stac age when ei nal ID windo Nylon	
REF		Size W x H x D
MRH1		14 x 12 x 12"
Stock Colour		



Hospital Inpatient Bag * Seal for tamper evident protection * External pocket + internal ID window * 18oz PVC Nylon	
REF	Size W x H x D
HIB2	16 x 12 x 3"
HIB3	18 x 14 x 3″
Stock Colours	



IF YOU HAVEN'T FOUND THE BAG YOU'RE LOOKING FOR, DON'T WORRY ~ WE'LL TAILOR MAKE ANY BAG TO SUIT YOUR REQUIREMENTS. ANY SIZE, ANY SHAPE, ANY COLOUR, AND MANY DIFFERENT MATERIALS! JUST LET US KNOW YOUR REQUIREMENTS, AND WE'LL PROVIDE YOU WITH A QUOTATION.

Materials

We have a range of materials that we normally use, such as 18oz heavy quality and 10oz light quality PVC coated nylon, PU coated nylon, canvas, cordura, and fire-resistant fabrics. However if you have another material in mind let us know and we'll source it for you. If you are not sure, our sales team will be happy to advise you on the best material for your needs.

Handles

We can make bags with any type of handle, such as adjustable shoulder straps or comfort-grip handles.

Colours

We have a large range of colours available, depending on the type of material you choose.

Security

We manufacture a large variety of security seals, which can be added to your bags. Seals can be plain or numbered, printed with your company logo, or bar-coded to suit your requirements. See page 23 for more details.

Printing

We can print your company logo, or name and address, or anything you like.

Size

Bags can be manufactured flat, or with a gusset. Flat bags normally have a 15lb capacity, and gusset bags have a 40lb capacity. We can manufacture any size or shape you require.

Closing

We can manufacture bags with lots of different closing mechanisms, such as zip, drawstring, clasps, velcro, and slide bars. And don't forget our security seals for added security.



NHS



MAILROOM MATTERS

39











SECURE MAILING SYSTEMS INC

7015 Ordan Drive Units 8 & 9 Mississauga, ON L5T 1Y2 Canada

Tel: (905) 670-5063 (800) 668-6068 Fax: (905) 670-5066

EMAIL: sms@securemailing.com

SECURE MAILING SYSTEMS INC

4500 Witmer Industrial Estates NiagaraFalls, NY 14305-1386 USA

Tel: (800) 668-6068 Fax: (905) 670-5066

Web Site: www.securemailing.com